STATE MIXED PAIRS CHAMPIONSHIPS 2024 COUNTRY MIXED PAIRS CHAMPIONSHIPS 2024

SUPPLEMENTARY TOURNAMENT REGULATIONS

NB This event awards red masterpoints with a weighting of W=3.75. It is imperative that the director of the sessions sets the weighting correctly when scoring the event. The procedure for doing this in Compscore2, Compscore3, Scorebridge and ASE9 can be found in the appendix at the end of these regulations (Part A, B, C and D, respectively).

- 1. The Championship is conducted under the Laws of Duplicate Bridge 2017 and the Tournament Regulations of the New South Wales Bridge Association, as amended.
- 2. Club qualifying competitions must be held over a maximum of four sessions. Clubs may hold more than one qualifying event, but the maximum number of sessions allowed for any single club is five.
- 3. Yellow Systems are not permitted at any stage of the Championship.
- 4. Directors must be qualified at Club level or above.
- 5. Players must have an *active* Australian Bridge Federation masterpoint number.
- 6. Players do not have to be members of the club holding the qualifying competition, but the Masterpoint Scheme requires all competitors in online sessions to be members of a club affiliated with the NSWBA.
- 7. Sessions may be held face-to-face or online using the RealBridge platform. Qualifying sessions held on BBO or Stepbridge are not allowed.
- 8. The State Mixed Pairs and Country Mixed Pairs Championship Finals will be held on 18th & 19th May 2024.
- 9. The upper limit to the number of pairs that may be sent is the entire qualifying field. Clubs will be charged \$160 per representative pair. Lunch is provided by the NSWBA on both days and is included in the entry fee.
- 10. Clubs and players should note that pairs that have not qualified via an affiliated club will be accepted into the Final at a cost of \$200 per pair.
- 11. To get the benefits of the discounted entry fee above, all pairs must be bona fide club representatives, i.e. each pair must have entered and played a club qualifying event as a pair it is not allowable for players who have qualified in different partnerships to play together in the Final as club representatives. Such players may, of course, enter the Final directly as allowed under Reg 10.
- 12. Non-mixed pairs may play in club qualifying sessions and are entitled to any red masterpoints won. (Do not abuse this concession-to-practicality by rebranding normal sessions as a Mixed Pairs Qualifier and making no attempt to run a mixed pairs event.) Non-mixed pairs cannot progress to the State Final.

- 13. Pairs playing in the State Final are allowed one substitution on the Saturday and no substitutions on the Sunday. All substitutions must be in accordance with the NSWBA Tournament Regulations, submitted via the on-line substitution form at www.nswba.com.au/forms/substitute.asp and must be approved in advance by the NSWBA Events Committee.
- 14. The top 14 pairs on Saturday will qualify for the State Mixed Pairs Final. In addition, the top 14 pairs from the non-metropolitan clubs will qualify to a separate Country Mixed Pairs Final. Country pairs who qualify for the State Final may choose which Final they contend.
- 15. To be eligible for the Country Pairs Final a pair must either

 (a) have qualified via a non-metropolitan affiliated club, or

 (b) each member of the pair must have a main residence in a non-metropolitan region of NSW and/or be a *bona fide* member of and regular player at a non-metropolitan club. No pair that qualified via a metropolitan club is eligible for the Country Pairs Final.
- 16. Clubs located outside the Sydney metropolitan region may apply to the NSWBA for financial assistance for pairs representing their clubs in the Championship Final.
- 17. An Excel form to assist clubs is available for download from the NSWBA website www.nswba.com.au/tourn/state/se.asp?Y=2024&E=smp. This is to be completed and used as a cover sheet and check list and then emailed to the NSWBA. Participating clubs must send the following to smp@nswba.com.au.
 - The completed coversheet available from the NSWBA website (see above) as an Excel file. This will include the names and ABF numbers of the pairs representing the club:
 - A complete copy of the results of each qualifying session as a pdf, html or txt file;
 - The masterpoint file as a .red file. This is mandatory if you score using a computer.
- 18. Clubs should note that red masterpoints for the qualifying sessions will be submitted to the Masterpoint Centre **after** the Championship Final.
- 19. The NSWBA will issue each participating club with an invoice to cover the entry fees of representative pairs or the cost of masterpoints issued. **Do not send any money until you receive the invoice**.
- 20. Masterpoints.

Red masterpoints are awarded with a weighting of W = 3.75 for any club qualifying competition.

- The red masterpoints awarded must **NOT** be submitted via the club's monthly upload to the ABF Masterpoint Centre. They must be sent as a .red file in an email attachment to the Tournament Organiser. *Do not send anything to the ABF Masterpoint Centre or the State Masterpoint Secretary.*
- Red masterpoints are awarded on a sessional basis only; *i.e.* there is NO outright award. Non-mixed pairs in qualifying events receive the same masterpoints as if they were eligible for the Final.

- These sessions are run under the NSWBA's grade B (State Championship) allowance do not use your club's B4c sessions.
- Provided at least one representative pair is sent to the State Final, the NSWBA will pay the first \$30 for any red masterpoints awarded.
- 21. If the NSWBA decides that the State Final should be held on RealBridge rather than face-to-face, the following changes will be made:
 - a) The cost for all entrants will be reduced by \$20 per pair. Prizes will be reduced.
 - b) Eligibility for the Country Pairs Final will be based solely on the player's place of residence. A minimum of 12 Country pairs must be available for a separate Country Pairs Final to be held.
 - c) Start time for the Final will be brought forward to 10.00am.
- 22. All correspondence should be sent to the Tournament Organiser at smp@nswba.com.au.

Appendix: Masterpointing the State Mixed Pairs Club Qualifying Event Correctly Part A - Using Compscore2

1. Set up individual sessions as normal, but choose "Red" for Masterpoints and "5.00" for Basic Weighting as it is a state championship event (see Figure 1).

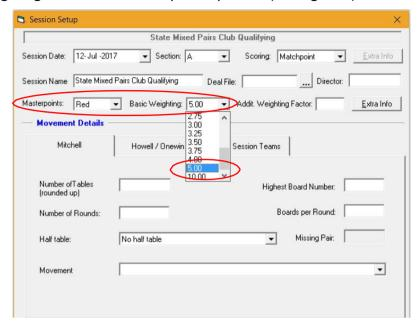


Figure 1: Session Setup

2. In the Additional Weighting Factor box, type "0.75" to reflect the fact that this event is restricted by gender (Figure 2).

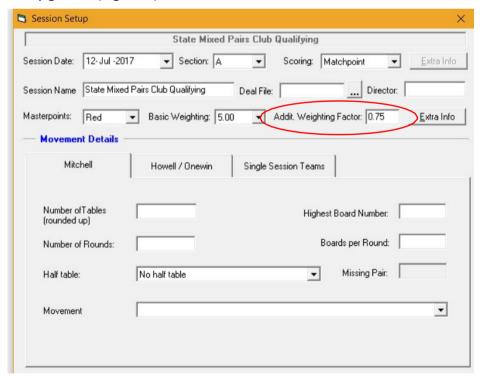


Figure 2: Additional weighting factor grade

3. Type in the Movement Details and score normally. The masterpoints will be calculated correctly. Generate the required red point file using normal procedures.

Appendix: Masterpointing the State Mixed Pairs Club Qualifying Event Correctly Part B - Using Compscore3

1. Set up individual sessions as normal, but choose "Red" for Masterpoints and "5.00" for Basic Weighting as it is a state championship event (see Figure 3).

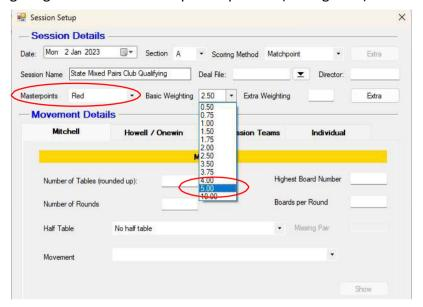


Figure 3: Session Setup

2. In the Additional Weighting Factor box, type "0.75" to reflect the fact that this event is restricted by gender (Figure 4).

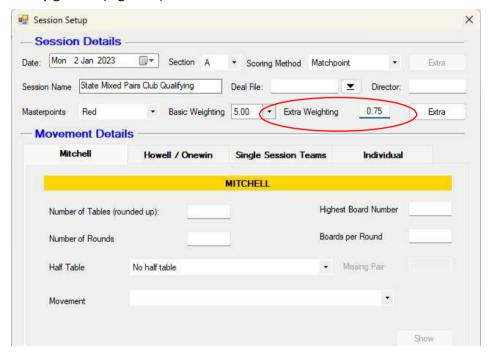


Figure 4: Additional weighting factor grade

3. Type in the Movement Details and score normally. The masterpoints will be calculated correctly. Generate the required red point file using normal procedures.

Appendix: Masterpointing the State Mixed Pairs Club Qualifying Event Correctly Part C - Using Scorebridge

 Enter the results and score up normally until the Results and Outputs window is reached (see Figure 5). Choose "Options" and "Master Point Options FOR THIS EVENT".

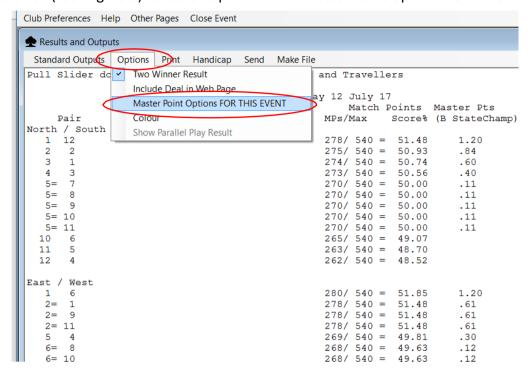


Figure 5: Master Point Options

2. Choose "B StateChamp" from the drop down menu (Figure 6).

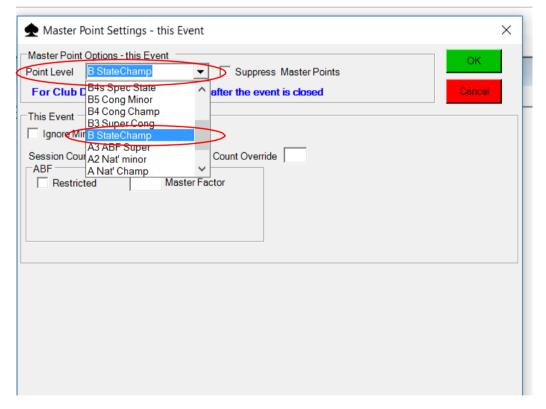


Figure 6: Master Point Settings

continued on next page

Appendix: Masterpointing the State Mixed Pairs Club Qualifying Event Correctly Part C - Using Scorebridge

3. In the Master Factor box, type "0.75" to reflect the fact that this event is restricted by gender (Figure 7). Click "OK".

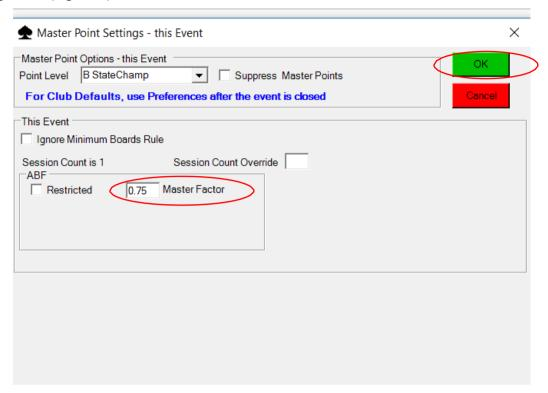


Figure 7: Master Factor

4. The masterpoints will be calculated correctly. Generate the required red point file using normal procedures.

Appendix: Masterpointing the State Mixed Pairs Club Qualifying Event Correctly Part D - Using ASE9

 Set up individual sessions as normal, but choose "B State championship" for Masterpoint grade (see 8)

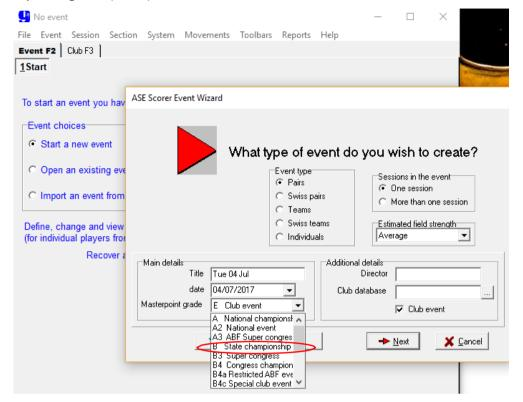


Figure 8: Setting up

- 2. Run the sessions normally.
- 3. When it's time to score up, proceed normally until the Masterpoint Awards windows is reached (Figure 9). Under Master factor grade, click the down arrow and choose "Custom".

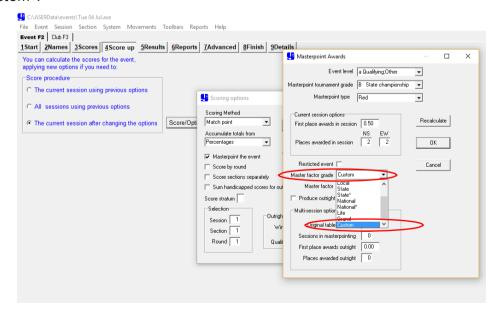


Figure 9: Master factor grade

continued on next page

Appendix: Masterpointing the State Mixed Pairs Club Qualifying Event Correctly Part D - Using ASE9

4. Check the masterpoint tournament grade is "B State championship" (Figure 10). Then in the Master Factor box, remove the default "1.000" and type "0.750" to reflect the fact that this event is restricted by gender. Make sure to click "Recalculate" before "OK".

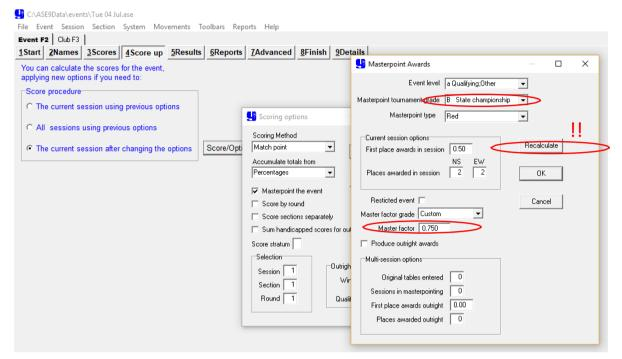


Figure 10: Master factor

5. The masterpoints will be calculated correctly. Generate the required red point file using normal procedures.